DOES SEX RATIO VARY WITH ABSOLUTE ABUNDANCE IN RED MILLIPEDES **CENTROBOLUS COOK, 1897?**

Mark Ian Cooper

University of Cape Town, South Africa

Abstract- Sex ratio and absolute abundances were checked for correlations in the red millipede genus Centrobolus. There was a marginally significant relationship between male and female abundances (pooled) with sex ratio (r=0.38, Z score=1.44, n=16, p=0.07). No relationship between male absolute abundances and sex ration (r=0.39, Z score=0.93, n=8, p=0.18) or female absolute abundances (r=0.36, Z score=0.85, n=8, p=0.20) suggest a complex pattern between absolute abundance and sex ratio is probable. In C. annulatus absolute male abundance was marginally related to sex ratio (r=0.93, Z score=1.63, n=4, p=0.051) and absolute female abundance was related to sex ratio (r=0.97, Z score=2.12, n=4, p=0.02). In C. annulatus absolute abundance was related to sex ratio on the ground (r=0.88927347. Z score=2.45681378, n=3, p=0.00700877) not in the trees (r=0.53572763, Z score=1.03601597, n=3, p=0.15009737). In C. inscriptus absolute male abundance was not related to sex ratio (r=0.66, Z score=0.80, n=4, p=0.21) and absolute female abundance was not related to sex ratio (r=0.49, Z score=0.54, n=4, p=0.30). In C. inscriptus absolute male and female abundances were not related to sex ratio in the trees or on the ground. When the zero abundances (0) for C. annulatus were justified as a sex ratio of 1:1 there was no relationship between absolute abundance and sex ratio (r=0.14, Z score=0.51, n=16, p=0.30). In C. annulatus male and female absolute abundance on the ground was negatively related to sex ratio when this justification was given as one (r=-0.82, Z score=-2.02, n=6, p=0.02) or positively related to sex ratio on the ground when zero (r=0.89, Z score=2.46, n=3, p<0.01).

I. INTRODUCTION

The millipede genus Centrobolus Cook, 1897 is found in the temperate South African subregion, its northern limits on the east coast of southern Africa being about -17° latitude South (S) and its southern limits being about -35° latitude S^[3, 11]. It consists of taxonomically important species with 12 species considered threatened and includes nine vulnerable and three endangered species ^[11]. It occurs in all the forests of the coastal belt from the Cape Peninsula to Beira in Mocambique^[10]. Common with wormlike millipedes is the absolute abundance known to differ in several populations of the genus ^[6].

Absolute abundance is seasonal and may determine the sex ratio which may determine the copulation durations for pairs of individuals of each species at any one time [7-9].

Sex ratio and absolute abundance are tested for a correlation with each other during the breeding season in the pachybolid millipede genus *Centrobolus.* The aim is to determine if there is a correlation between absolute abundance and sex ratio across several species.

II. MATERIALS AND METHODS

Two species belonged to the genus Centrobolus Cook, 1897^[1]. The absolute abundance during the breeding season was obtained for C. anulatus and C. inscriptus ^[3]. The number of individual millipedes was hand collected, counted, and sexed in situ from the Mick's Park Conservation area in Twin Streams farm (Mtunzini) over a period of up to 3 days early and late in a season. Body size was obtained by calculating the volumes (cylindrical) using the lengths and widths of species which were inputted into the formula for a cylinder's volume (https://byjus.com/volume-of-a-cylinder-calculator) ^[2]. The sex ratio was calculated as the ratio of male to female individuals ^[3]. Sex ratio and absolute abundance during early and late in the breeding season were checked for correlations using the Pearson Correlation Coefficient calculator (https://www.gigacalculator.com/calculators/correla tioncoefficient-calculator.php). Tests for normality were conducted. Differences between absolute abundances were compared across time (early and late) and space (ground or trees) using the P-value calculator

(https://www.gigacalculator.com/calculators/p-valuesignificance-calculator.php).

III. RESULTS

There was a marginally significant relationship between male and female abundances (pooled) with sex ratio (Figure 1: r=0.38005812, Z score=1.44268051, n=16, p=0.07455529). No relationship between male absolute abundances and sex ration (r=0.39393060, Z score=0.93119742, n=8, p=0.17587570) or female absolute abundances (r=0.36317885, Ζ score=0.85091979. n=8. p=0.19740691) suggest a complex pattern between absolute abundance and sex ratio is probable. In C. annulatus absolute male abundance was marginally related to sex ratio (Figure 2: r=0.92669055, Z n=4. score=1.63443480, p=0.05108378) and absolute female abundance was related to sex ratio (Figure 3: r=0.97163663, Z score=2.12076042, n=4, p=0.01697092). In C. annulatus absolute abundance was related to sex ratio on the ground (Figure 4: r=0.88927347, Z score=2.45681378, n=3, p=0.00700877) not in the trees (r=0.53572763, Z score=1.03601597, n=3, p=0.15009737). In C. annulatus absolute female abundance was not related to sex ratio in the trees (r=0.46632137, Z score=0, n=3, p=0.50) and absolute male abundance was not related to sex ratio in the trees (r=0.84615385, Z score=0, n=3, p=0.50). In C. inscriptus absolute male abundance was not related to sex ratio (r=0.66367723, Z score=0.79935716, n=4, p=0.21204161) and absolute female abundance was not related to ratio sex (r=0.48938516, Ζ score=0.53525156, n=4. p=0.29623793). In C. inscriptus absolute female abundance was not related to sex ratio in on the ground (r=0.51875947, Z score=0, n=3, p=0.50) and absolute male abundance was not related to sex ratio on the ground (r=0.65991710, Z score=0, n=3, p=0.50). In C. inscriptus absolute female abundance was not related to sex ratio in the trees (r=0.72194688, Z score=0, n=3, p=0.50) and absolute male abundance was not related to sex ratio in the trees (r=0.85275505, Z score=0, n=3, p=0.50). When the zero abundances (0) for C. annulatus were justified as a sex ratio of 1 there

was no relationship between absolute abundance and sex ratio (r=0.14184203, Z score=0.51489049, n=16, p=0.30331476). This was the case for female abundance and sex ratio (r=-0.19978762, Z score=-0.45282911. n=8. p=0.32533592) and male abundance and sex ratio (r=-0.17979377, Z score=-0.40644910, n=8, p=0.34220636); in the trees regarding males (r=0.84615385, Z score=0, n=3, p=0.50) and females (r=0.46632137, Z score=0, n=3, p=0.50) and/or on the ground regarding males (r=-0.84256533, Z score=0, n=3, p=0.50) and females (r=-0.92583888, Z score=0, n=3, p=0.50). In C. annulatus male and female absolute abundance on the ground was negatively related to sex ratio when this justification was given as one (Figure 5: r=-0.82237901, Z score=-2.01632024, n=6, p=0.02188318).

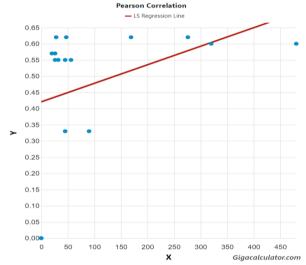


Figure 1. Marginal relationship between absolute abundance and sex ratio in sympatric *Centrobolus annulatus* and *C. inscriptus*.

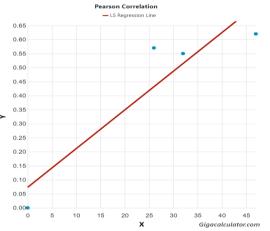


Figure 2. Relationship between absolute abundance of males and sex

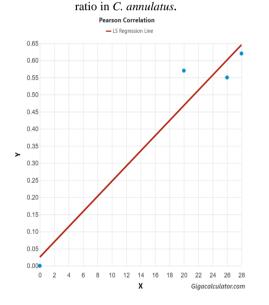
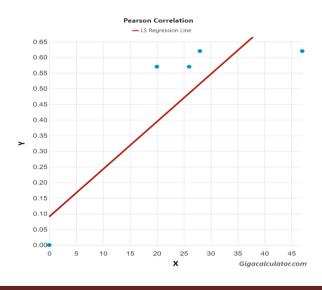
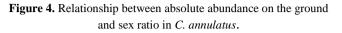


Figure 3. Relationship between absolute abundance of females and sex ratio in *C. annulatus*.





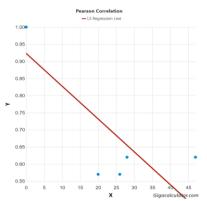


Figure 5. Alternative relationship between absolute abundance on the ground and sex ratio in *C. annulatus*.

IV. DISCUSSION

A marginal relationship was found between absolute abundance and sex ratio in sympatric *Centropolus* when an undefined outlier was included. C. anulatus has absolute abundances which correlate with sex ratio. This study found absolute abundance recorded in C. anulatus was either negatively or positively related to sex ratio. So the absolute abundance probably determined the sex ratio in these species with the greater biased sex ratios. This study supports using absolute abundance as a correlate of sex ratio across in C. annulatus when an undefined data point is justified as zero or one. Examples of sex ratios varying with absolute abundance are unknown. Sex ratio variation with the absolute abundance occurs during seasonal activity patterns in species such as millipedes ^[5, 6]. Absolute abundance can bias the sex ratio and covary with many other factors depending on the time and place in the season. Spatial changes in habitat preference are known in C. fulgidus and C. richardii^[7]. These differences are linked to the effects of SSD differences (65%) between the latter two species. Similarly, sex ratios may be usefully investigated and compared with this study. Copulation duration was positively related to absolute abundances across Centrobolus. Short copulations (C. anulatus) were associated with low absolute abundances and long copulations (C. inscriptus) were associated with high absolute abundances. This suggests the pattern of mate guarding is positively associated with absolute abundance and the intensity of intra-male competition ^[12]. This implies the probability of a female remating is a function of male density ^[13]. One outlier is seen in this study where no individuals of *C. annulatus* occurred on the ground. The ratio of 0:0 gives the most common possibility as 1 or leaving the expression undefined, with justifications existing for each, depending on context. Here the ratio was inputted as zero and one which is justified in both instances. Fisher's principle explains why for most species, the sex ratio is approximately 1:1 which was expounded in 1967 paper on "Extraordinary sex ratios" ^[9].

V. CONCLUSION

Sex ratio varied systematically with the absolute abundance in two *Centrobolus* species. An increase in the copulation duration occurs if biased sex ratios correlate with higher absolute abundance.

- REFERENCES
- O. F. Cook, "New relatives of *Spirobolus giganteus*," Brandtia (A series of occasional papers an Diplopoda and other Arthropoda), vol. 18, pp. 73-75, 1897.
- [2] M. Cooper, "*Centrobolus silvanus* dimorphism based on tergite width," Global Journal of Zoology, vol. 3, no. 1, pp. 003-005, 2018.
- [3] M. I. Cooper, "Sex ratios, mating frequencies and relative abundance of sympatric millipedes in the genus *Chersastus* (Diplopoda: Pachybolidae)," Arthropods, vol. 3, no. 4, pp. 174-176, 2014.
- [4] M. I. Cooper, "Size matters in myriapod copulation," Journal of Entomology and Zoology Studies, vol. 5, no. 2, pp. 207-208, 2017.
- [5] J. M. Dangerfield, S. R. Telford, "Seasonal activity patterns of julid millipedes in Zimbabwe," Journal of Tropical Ecology, vol. 7, no. 2, pp. 281-285, 1991.
- [6] J. M. Dangerfield, A. E. Milner, R. Matthews, "Seasonal activity patterns and behaviour of juliform millipedes in south-eastern Botswana," Journal of Tropical Ecology, vol. 8, no. 4, pp. 451-464, 1992.

- [7] M. D. Greyling, R. J. Van Aarde, S. M. Ferreira, "Seasonal changes in habitat preferences of two closely related millipede species," African Journal of Ecology, vol. 39, no. 1, pp. 51-58, 2001.
- [8] M. L. Hamer, "Checklist of Southern African millipedes (Myriapoda: Diplopoda)," Annals of the Natal Museum, vol. 39, no. 1, pp. 11-82, 1998.
- [9] W. D. Hamilton, "Extraordinary sex ratios," Science, vol. 156, no. 3774, pp. 477–488, 1967.
- [10] R. F. Lawrence, "The Spiroboloidea (Diplopoda) of the eastern half of Southern Africa*," Annals of the Natal Museum, vol. 18, no. 3, pp. 607-646, 1967.
- [11] R. P. Mailula, "Taxonomic revision and Red List assessment of the 'red millipede' genus *Centrobolus* (Spirobolida: Pachybolidae) of South Africa," The University of KwaZulu Natal, xxiii+289, 2021.
- [12] D. K. Mclain, "Prolonged copulation as a post insemination guarding tactic in a natural population of the ragwort seed bug," Animal Behaviour, vol. 38, no. 4, pp. 659-664, 1989.
- [13] L. L. Wolf, E. C. Waltz, K. Wakeley,
 D. Klockowski, "Copulation Duration and Sperm Competition in White Faced Dragonflies (Leucorrhinia intacta; Odonata: Libellulidae)," Behavioral Ecology and Sociobiology, vol. 24, no. 1, pp. 63-68, 1989.